

FRAME SCREENS

FLEXFIX

from 250 cm. to 475 cm. wide

\$0800 027 7781 | 01256 882629



Rear view

Side view

FLEXFIX frame screens are designed for rental and staging purposes. It features easy interlocking joints that lock the frame parts during setup and the cloth has press studs along the border, that allow to quickly mount the projection surface onto the frame.


The frame is specifically made in an arc shape in order to guarantee a perfect tension of the projection surface on all the four sides.

The FLEXFIX screen is made all of high quality lightweight aluminum alloy and it is available in 16:9 and 16:10 formats up to a maximum viewing size of 475x297 cm. with a range of **seamless** projection surfaces. The FlexFix offers the possibility to add frame sections and different projection cloths in order to obtain different screen's sizes.

Moreover, sturdy T-shape interlocking floor stands and a softbag are included.

Optional: - Hard wheeled carrying case - Smart and ruggadized trolley bag

Available in 16:9 and 16:10 formats



Front view



Warranty: 24 months



Floorstand

fixing bracket

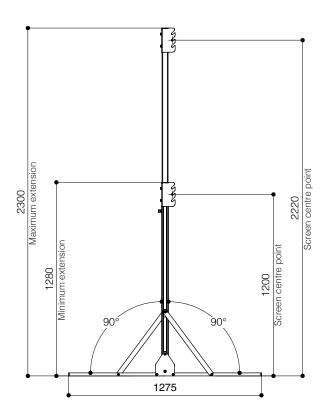
ENGINEERED LIKE NO OTHER SCREEN IN THE WORLD www.screenint.com

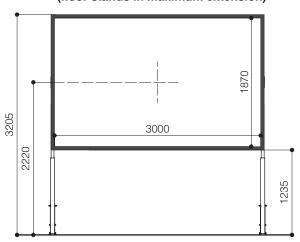


FRAME SCREENS

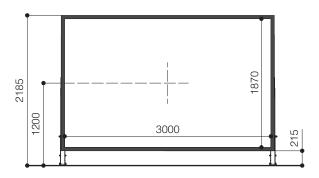
FLEXFIX

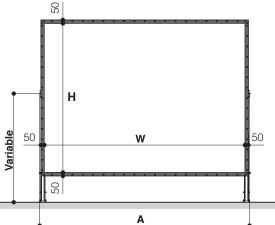
OVERALL DIMENSIONS OPEN FLOOR STAND EXAMPLE FLEXFIX 300x187 cm. (floor stands in maximum extension)





EXAMPLE FLEXFIX 300x187 cm. (floor stands in minimum extension)





TECHNICAL SPECIFICATIONS

- Very easy and quick to set up
- Lightweight aluminum alloy profile with snap joints
- Eyebolts for ceiling mounting included (3 pcs.)
- Frame dimensions 57x24 mm. (WxD)
- Maximum total extension of the floor stands: 230 cm.
- The floor stands have fixing brackets that allow to slide and fix screen's frame at the desired height.
- Interlocking sturdy height adjustable floor stands (*included*)
- Softbag (*included*)
- Rugged polyethylene wheeled carrying case (optional)
- Smart and ruggadized trolley bag (optional)
- Truss mounting brackets 2 units per screen needed (optional)

DIMENSIONS measures in cm				
16:10 Ratio Viewing area (WxH)	16:9 Ratio Viewing area (WxH)	Overall dimensions A	Approx. net weight (Kg)	
250 x 156	250 x 140	260	20	
300 x 187	300 x 169	310	23	
350 x 219	350 x 197	360	24	
400 x 250	400 x 225	410	27	
475 x 297	475 x 267	485	31	

PROJECTION CLOTHS					
Front projection surfaces		Rear projection surfaces	Gain		
HD Performer	1.3	FlexFix Dual	0.8		
Green Screen		Rear Lux R114	2.5		

The measures in the drawings are expressed in millimetres.

Warranty: 24 months

ENGINEERED LIKE NO OTHER **SCREEN IN** THE WORLD www.screenint.com Just Projectors, 7 Campbell Court, Bramley, Hampshire, RG26 5EG